

# MAP TOP 50

## 10-15-20

## **OVERVIEW**

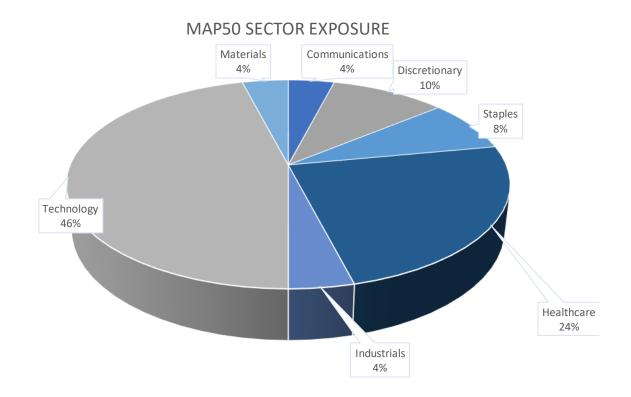
The MAP 50 this month saw 8 new entries. The last few weeks we noted more of a bullish tone in the data. Last month's report saw many names well off of their highs. This month we'd be patient through earnings season. The MAPsignals data-generated list starts by identifying stocks that can be easily traded by Big Money investors. There are usually about 1400 stocks that make up that list. We gather the best quality stocks that appeared on our MAP 20 report most frequently in the past 6 months. Outlier stocks tend to see recurring big money. We update this report each month near the 15<sup>th</sup>. New entries this month are:

- CHTR
- ALGN
- CORT
- ACN

- CPRT
- CRM
- INTU
- LIN

#### **SECTOR EXPOSURE**

The MAP 50 shows Technology is still king with 46% of the report. Like last month, Healthcare increased its exposure to 24%. This could be related to the election...typically Healthcare names reprice since the space is always a hot topic in the debates. The remainder of the sector concentrations see a nice showing in Discretionary and Staples. As markets are firming recently, we do expect bumps until election day, but signs point to demand picking up for stocks. Earnings season is here and the best names tend to show up once the reports are out...that's where our focus will be.



# MAP TOP 50

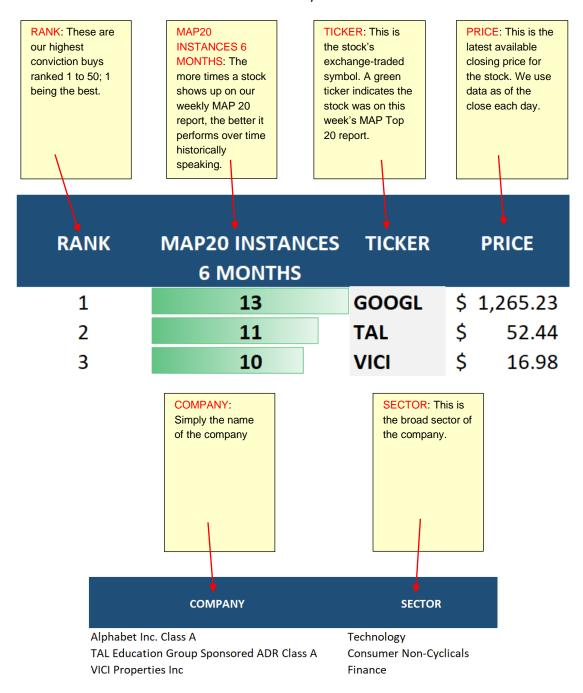
## CONSFUSED? SEE THE EASY GUIDE BELOW ON HOW TO USE THIS TABLE.

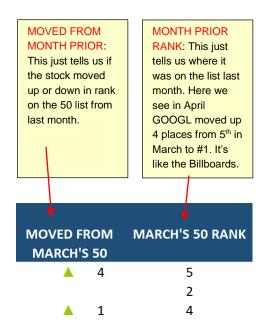
					M	<b>APSIGNALS</b>	50						
	THES	THESE ARE OUR STRONGEST SIGNALS OVER THE LAST SIX MONTHS. IF YOU WANT OUR FAVORITE STOCKS- THIS IS THE LIST.											
ANK	MAP20 INSTANCES 6 MONTHS	TICKER		PRICE	COMPANY	SECTOR	MOVED SEPTEMB		SEPTEMB ER'S 50 RANK	MAPSCORE	MAPSIGNA TECHNICAL	ILS GRADES FUNDAMENTAL	VAL MET
1	9	CIEN	\$	42.07	Ciena Corporation	Technology			1	51.7	41.2%	66.7%	
2		VEEV	s	300.61	Veeva Systems Inc Class A	Healthcare	_	8	10	84.5	85.3%		ŏ
3		ODEL	Ś	270.61	Quidel Corporation	Healthcare	<b>*</b>	1	2	74.1	76.5%	70.8%	ă
4	8	ADBE	\$	506.31	Adobe Inc.	Technology	<u> </u>	1	5	81.0	85.3%	75.0%	Ğ
5	8	APPS	Ś	41.20	Digital Turbine, Inc.	Communications	<u> </u>	3	8	82.8	94.1%	66.7%	ŏ
6	7	FB	Ś	271.82	Facebook, Inc. Class A	Technology	<u> </u>	6	12	79.3	79.4%		ŏ
7	7	MNST	s	82.80	Monster Beverage Corporation	Staples		3	4	74.1	67.6%	83.3%	ă
8		YNDX	Ś	61.36	Yandex NV Class A	Technology	À	10	18	74.1	70.6%	79.2%	3
9	7	EBS	s	97.73	Emergent BioSolutions Inc.	Healthcare	•	2	7	62.1	55.9%	70.8%	3
10		NVDA	Š	563.81	NVIDIA Corporation	Technology	÷	4	6	79.3	88.2%	66.7%	Õ
11	6	CRNC	\$	55.35	Cerence Inc	Discretionary	<u> </u>	14	25	77.6	82.4%	70.8%	ĕ
12	6	CHTR	s	638.62	Charter Communications, Inc. Class			NEW		79.3	88.2%	66.7%	ŏ
13		ODFL	\$	202.51	Old Dominion Freight Line, Inc.	Industrials		2	11	81.0	79.4%		ŏ
14	6	SEDG	s	304.52	SolarEdge Technologies, Inc.	Technology		11	3	89.7	94.1%	83.3%	Ğ
15	6	SNPS	Ś	226.81	Synopsys, Inc.	Technology	À	4	19	84.5	88.2%	79.2%	ĕ
16	6	EA	s	132.75	Electronic Arts Inc.	Technology	_	5	21	77.6	79.4%	75.0%	ŏ
17		ZM	Š	509.25	Zoom Video Communications, Inc. C		_	32	49	82.8	91.2%	70.8%	Ğ
18	5	DDOG	s	113.55	Datadog Inc Class A	Technology	A	4	22	79.3	94.1%	58.3%	ă-
19		NTES	Ś	89.57	NetEase, Inc. Sponsored ADR	Technology	<u>_</u>	10	9	67.2	61.8%	75.0%	<u>ة</u>
20		CPRT	ś	115.80	Copart, Inc.	Discretionary		NEW	-	84.5	91.2%	75.0%	<u>ፙ</u>
21		NRIX	Ś	101.03	Neurocrine Biosciences. Inc.	Healthcare		6	27	55.2	41.2%	75.0%	<u> </u>
22		LULU	Ś	352.07	Lululemon Athletica Inc	Discretionary	_	7	29	79.3	82.4%	75.0%	<u> </u>
23		FTNT	Š	130.14	Fortinet, Inc.	Technology	Ţ	10	13	86.2	82.4%	91.7%	<u> </u>
24		REGN	Š	600.82	Regeneron Pharmaceuticals, Inc.	Healthcare	Ť	9	15	79.3	73.5%	87.5%	3
25		NOW	Š	516.89	ServiceNow, Inc.	Technology		1	24	84.5	91.2%	75.0%	Ğ.
26		GOOGL		1,563.44	Alphabet Inc. Class A	Technology	· ·	6	20	84.5	85.3%	83.3%	ŏ
27		AUDC	Š	33.48	AudioCodes Ltd.	Technology	÷	4	23	63.8	64.7%	62.5%	ă
28		ZTO	Ś	29.01	ZTO Express (Cayman), Inc. Sponsor			NEW		56.9	41.2%	79.2%	ă
29		ZYXI	Ś	14.88	Zynex. Inc.	Healthcare	_	13	42	62.1	47.1%	83.3%	Ĭ
30		NFLX	Š	541.45	Netflix, Inc.	Technology	_	6	36	81.0	88.2%	70.8%	<u> </u>
31		NYT	Ś	45.15	New York Times Company Class A	Discretionary	_	9	40	75.9	79.4%	70.8%	ĕ
32		AMZN		3,363.71	Amazon.com, Inc.	Staples	_	16	48	75.9	82.4%	66.7%	ĕ
33		OLLI	Ś	93.25	Ollie's Bargain Outlet Holdings Inc	Staples	_	6	39	77.6	76.5%	79.2%	ŏ
34		ALGN	Š	333.10	Align Technology, Inc.	Healthcare	_	NEW		82.8	82.4%	83.3%	ŏ
35		CRSP	Ś	101.37	CRISPR Therapeutics AG	Healthcare		1	34	75.9	88.2%	58.3%	ŏ.
36	4	ENTG	Š	82.43	Entegris, Inc.	Technology	i i	1	37	82.8	91.2%	70.8%	<u>~</u>
37	4	CRM	Ś	261.83	salesforce.com, inc.	Technology		NEW		81.0	88.2%	70.8%	<u>~</u>
38		MASI	Ś	231.89	Masimo Corporation	Healthcare		10	28	67.2	64.7%	70.8%	ŏ
39		CORT	s	18.38	Corcept Therapeutics Incorporated.			NEW		81.0	82.4%	79.2%	ŏ
40	4	ABT	Ś	107.75	Abbott Laboratories	Healthcare		10	30	70.7	70.6%	70.8%	ă -
41		TTD	Ś	653.96	Trade Desk, Inc. Class A	Discretionary	i i	5	46	86.2	79.4%	75.0%	ă -
42		ISRG	Ś	751.08	Intuitive Surgical, Inc.	Healthcare	Ţ	10	32	77.6	79.4%	75.0%	ă -
43		CELH	Ś	21.92	Celsius Holdings, Inc.	Staples			43	74.1	73.5%		ŏ
44	4	INTU	Ś	345.30	Intuit Inc.	Technology		NEW		81.0	88.2%	70.8%	<b>%</b>
45		QLYS	Ś	101.64	Qualys, Inc.	Technology		12	33	69.0	61.8%	79.2%	3
46		AMD	\$	84.21	Advanced Micro Devices, Inc.	Technology	÷	29	17	77.6	85.3%	66.7%	<u> </u>
40 47		CHKP	Ś	128.03	Check Point Software Technologies		I	3	50	81.0	85.3%	75.0%	<u>~</u>
48		ACN	Ś	229.43	Accenture Pic Class A	Technology	•	NEW	30	69.0	70.6%	66.7%	ŏ
48 49		FNV	Ś	141.46	Franco-Nevada Corporation	Materials		33	16	65.5	52.9%	83.3%	7
43	3	FIEV	2	141.46	Franco-Nevada Corporation	materials	•	33	10	02.2	52.976	83.376	

#### **HOW TO USE THE MAPSIGNALS 50**

People come to us for our signals. We're in the information business. We have information you can't get anywhere else. But sometimes a lot of information can seem overwhelming. Don't worry. We're going to walk you through how to use this report. It's a collection of our most powerful signals.

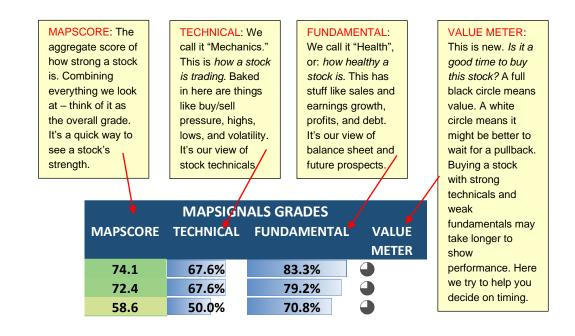
Let's invest a minute to break each column down- it'll be crystal clear in no-time:



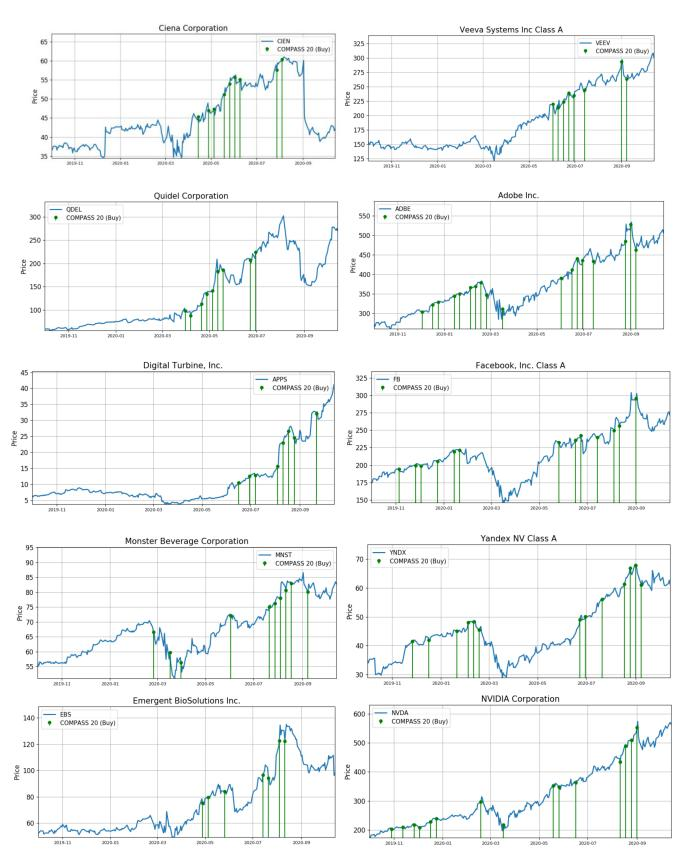


#### **MAPSIGNALS GRADES**

This section off to the right of the table can seem confusing but these are powerful bits of information. It's part of what makes MAPsignals so strong at what we do. Let's go over each so you have a clear understanding of what they are and how they can help you. Just like in school, you can get an overall "GPA" which breaks down into reading/writing and math for example. MAPSCORE is the GPA. Technicals are like math and science. Fundamentals are like physical fitness and reading/writing comprehension. Stocks need to be well rounded too!



# MAP 50 - TOP 10 STOCKS SHOWCASED



## Disclaimer

This research is for our subscribers and readers only, based on current public information that we consider reliable. However, we do not represent that such information is accurate or complete, nor should it be relied on as such. Mapsignals.com and its principals (collectively, "MAP") may provide oral or written market commentary or trading strategies to our clients and readers that reflect opinions that are contrary to the opinions expressed in this research. We and our affiliates, officers, directors, and employees, may from time to time have long or short positions in the investments, if any, referred to in this research. This research is not an offer to sell or the solicitation of an offer to buy any security in any jurisdiction where such an offer so solicitation would be illegal. It does not constitute a personal recommendation or take into account the particular investment objectives, financial situations, or needs of individual clients. Clients should consider whether any advice or recommendation in this research is suitable for their particular circumstances and, if appropriate, seek professional advice, including tax advice. The price and value of investments referred to in this research and the income from them may fluctuate. Past performance is not a guide to future performance, future returns are not guaranteed, and a loss of original capital may occur.